

22-23 Climate Survey for Students

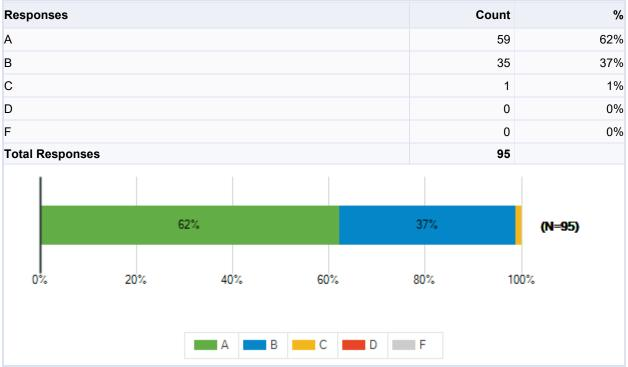
Survey Results

Campbell Elementary

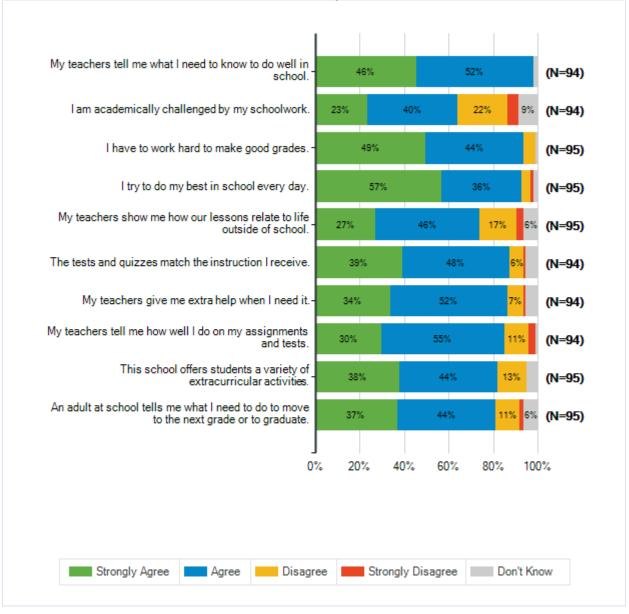
Lamar Consolidated ISD February 1 - March 21, 2023



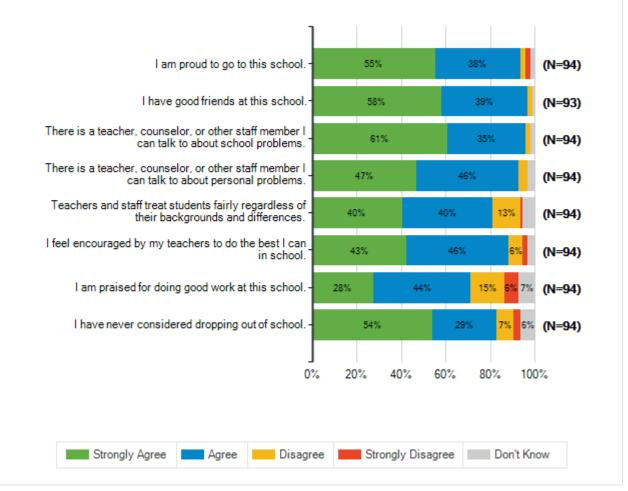
Students receive grades of A, B, C, D or F to report the quality of their work. What grade would you give the overall quality of the education at your school? On this scale, A represents outstanding, C is average and F is failing.



	ıbsp						
Ho	w strongly do you agree or d	isagree wit	h each of th	e following sta	atements?		
		Strongly Agree	Agree	Disagree	Strongly Disagree	Don't Know	Total Responses
	My teachers tell me what I	43	49	0	0	2	
(a)	need to know to do well in school.	46%	52%	0%	0%	2%	94
	I am acadomically shallonged	22	38	21	5	8	
b)	I am academically challenged by my schoolwork.	23%	40%	22%	5%	9%	94
		47	42	5	0	1	
(c)	I have to work hard to make good grades.	49%	44%	5%	0%	1%	95
		54	34	4	1	2	
(d)	I try to do my best in school every day.	57%	36%	4%	1%	2%	95
	My teachers show me how	26	44	16	3	6	
(e)	our lessons relate to life outside of school.	27%	46%	17%	3%	6%	95
	The tests and guizzes moteh	37	45	6	1	5	
(f)	The tests and quizzes match the instruction I receive.	39%	48%	6%	1%	5%	94
		32	49	7	1	5	
(g)	My teachers give me extra help when I need it.	34%	52%	7%	1%	5%	94
	My teachers tell me how well	28	52	10	3	1	
h)	I do on my assignments and tests.	30%	55%	11%	3%	1%	94
	This school offers students a	36	42	12	0	5	
(i)	variety of extracurricular activities.	38%	44%	13%	0%	5%	95
	An adult at school tells me	35	42	10	2	6	
(j)	what I need to do to move to the next grade or to graduate.	37%	44%	11%	2%	6%	95



&r	ıbsp						
Ho	w strongly do you agree or d	lisagree wit	h each of th	e following sta	atements?		
		Strongly Agree	Agree	Disagree	Strongly Disagree	Don't Know	Total Responses
	I am proud to go to this	52	36	2	2	2	
(a)	school.	55%	38%	2%	2%	2%	94
	I have good friends at this	54	36	2	0	1	
(b)	I have good friends at this school.	58%	39%	2%	0%	1%	93
	There is a teacher, counselor,	57	33	2	0	2	
(c)	r other staff member I can alk to about school problems.	61%	35%	2%	0%	2%	94
	There is a teacher, counselor, or other staff member I can	44	43	4	0	3	
(d)	talk to about personal problems.	47%	46%	4%	0%	3%	94
	Teachers and staff treat	38	38	12	1	5	
(e)	students fairly regardless of their backgrounds and differences.	40%	40%	13%	1%	5%	94
	I feel encouraged by my	40	43	6	2	3	
(f)	teachers to do the best I can in school.	43%	46%	6%	2%	3%	94
	I am musical fam daine mand	26	41	14	6	7	
(g)	I am praised for doing good work at this school.	28%	44%	15%	6%	7%	94
	 	51	27	7	3	6	
(h)	I have never considered dropping out of school.	54%	29%	7%	3%	6%	94

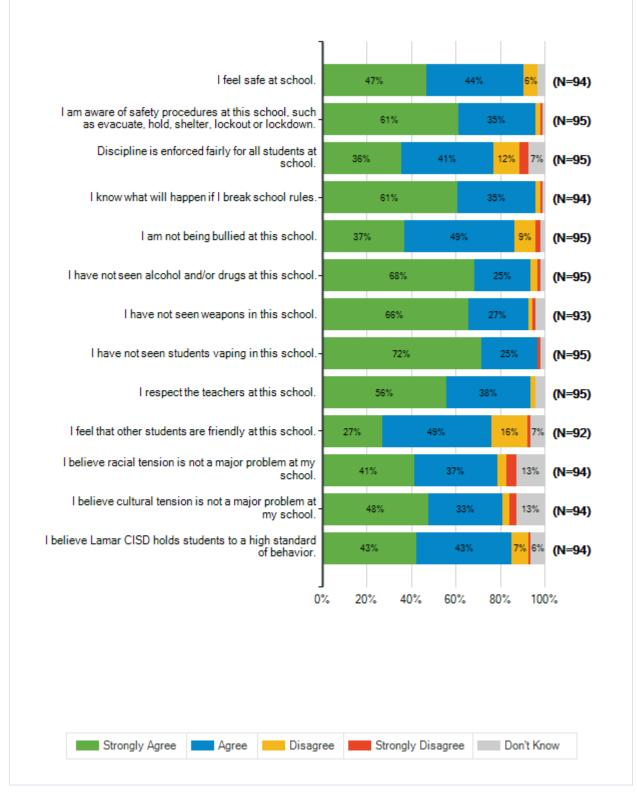


	w strongly do you agree or d	lisauree wil	n each of the	e tollowing sta	atements ?		
		Strongly Agree	Agree	Disagree	Strongly Disagree	Don't Know	Total Response
	I receive support that	23	53	7	0	11	
a)	addresses my individual needs.	24%	56%	7%	0%	12%	94
	I receive the support I need to	42	46	3	0	4	
b)	prepare for the next grade level/life after high school.	44%	48%	3%	0%	4%	95
		35	49	4	0	6	
c)	My teacher(s) is/are available when needed.	37%	52%	4%	0%	6%	94
		21	45	21	3	5	
d)	I adapt to changes easily.	22%	47%	22%	3%	5%	95
		19	37	24	12	3	
e)	I handle frustrations well.	20%	39%	25%	13%	3%	95
	l can complete all my	38	43	8	2	4	
(f)	assignments in a timely manner.	40%	45%	8%	2%	4%	95
	I receive support that addres I receive the support I ne grade le		for the next	24% 44%	56%		N=94) N=95)
	My teacher(s) is/ar	e available wł	nen needed	37%	52%	6% (N=94)
	I	adapt to char	nges easily	22%	47%	22%	N=95)
		l handle frustr	ations well	20% 3	19% 2	5% 13% (N=95)
	l can complete all my assign	ments in a tim	ely manner	40%	45%	8%	N=95)
			ر %0	20% 4	40% 60%	80% 100%	

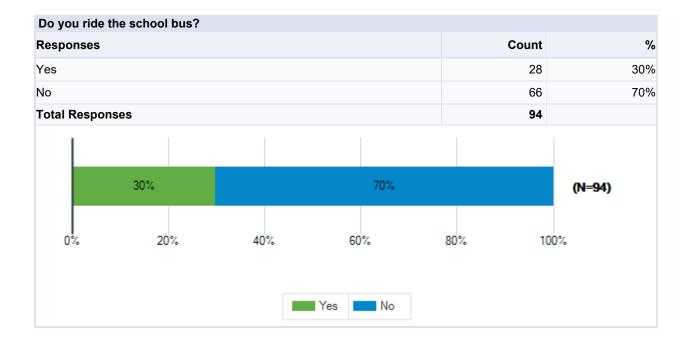
&n	bsp						
Но	w strongly do you agree or d	lisagree with	n each of th	e following st	atements?		
		Strongly Agree	Agree	Disagree	Strongly Disagree	Don't Know	Total Responses
	A principal, teacher, guidance counselor, or college &	0	0	0	0	0	
(a)	career facilitator has given me advice on how to apply for scholarships.	0%	0%	0%	0%	0%	0
A	A principal, teacher, guidance counselor, or college & career facilitator has given	0	0	0	0	0	0
b)		0%	0%	0%	0%	0%	
	A principal, teacher, guidance counselor, or college &	0	0	0	0	0	
(c)	career facilitator has explored post-high school career and education paths with me.	0%	0%	0%	0%	0%	0
	т	nere were r	o respon	ses to this q	uestion.		
		lere were i	lo respons	ses to this q	uestion.		

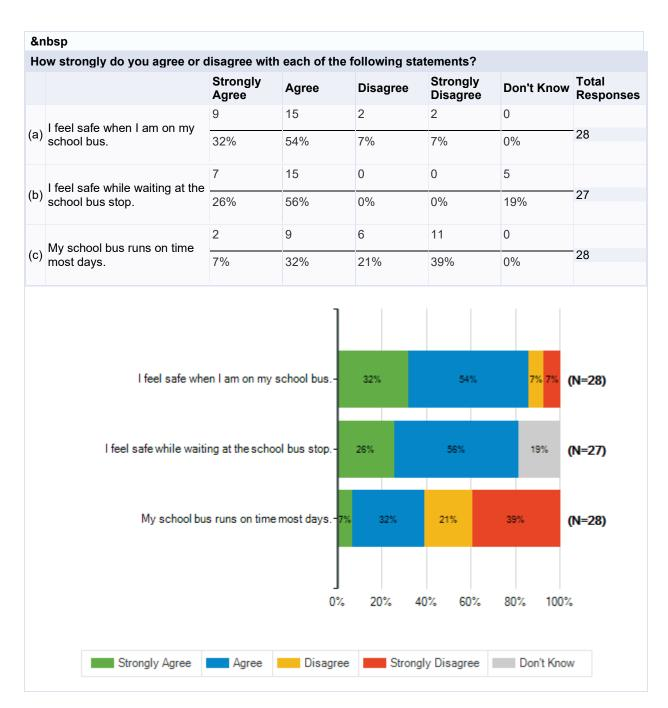
	w strongly do you agree or c	lisagree wit	h each of the	following sta	atements?		
		Strongly Agree	Agree	Disagree	Strongly Disagree	Don't Know	Total Responses
	Mu nononto/muondiano, columo	58	32	4	0	1	
(a)	My parents/guardians ask me about my day at school.	61%	34%	4%	0%	1%	95
	My parents/guardians	31	52	7	4	1	
b)	participate in school activities with me.	33%	55%	7%	4%	1%	95
	My parents/guardians communicate with my	41	36	4	1	13	
(c)	teachers about how I am doing in school.	43%	38%	4%	1%	14%	95
	My parents/guardians or other family members help	52	33	5	2	3	
d)	me with my homework if I ask.	55%	35%	5%	2%	3%	95
		o about my ac					N-33)
	My parents/guardians ask m	e about my da	ay at school	61%		34% (N=95)
	My parents/guardians parti	cipate in scho	ol activities with me.	33%	55%	7% (N=95)
	My parents/guardians comm about l	unicate with r how I am doin	ny teachers g in school.	43%	38%	14% (N=95)
	about My parents/guardians or other	how I am doin	g in school. ers help me	43% 55%			N=95) N=95)
	about My parents/guardians or other	how I am doin family memb	g in school. ers help me				-
	about My parents/guardians or other	how I am doin family memb	g in school. ers help me	55%			N=95)

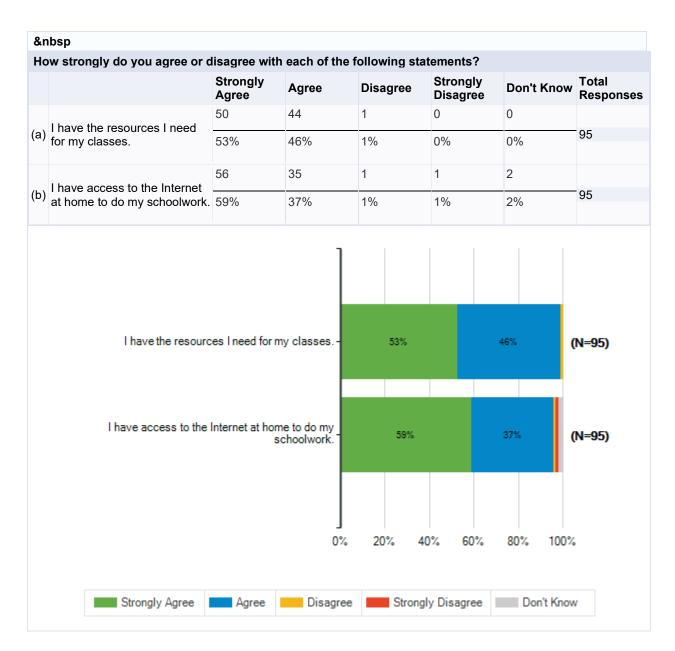
	w strongly do you agree or d	Strongly			Strongly		Total
		Agree	Agree	Disagree	Disagree	Don't Know	Responses
		44	41	6	0	3	
(a)	I feel safe at school.	47%	44%	6%	0%	3%	94
	I am aware of safety procedures at this school,	58	33	2	1	1	
(b)	such as evacuate, hold, shelter, lockout or lockdown.	61%	35%	2%	1%	1%	95
		34	39	11	4	7	
(c)	Discipline is enforced fairly for all students at school.	36%	41%	12%	4%	7%	95
	I know what will happen if I	57	33	2	1	1	
(d)	break school rules.	61%	35%	2%	1%	1%	94
	I am not being bullied at this	35	47	9	2	2	
(e)	school.	37%	49%	9%	2%	2%	95
	I have not seen alcohol	65	24	3	1	2	05
(f)	and/or drugs at this school.	68%	25%	3%	1%	2%	95
	I have not seen weapons in	61	25	2	1	4	
(g)	this school.	66%	27%	2%	1%	4%	93
	I have not seen students	68	24	0	1	2	
(h)	vaping in this school.	72%	25%	0%	1%	2%	95
		53	36	2	0	4	
(i)	I respect the teachers at this school.	56%	38%	2%	0%	4%	95
		25	45	15	1	6	
(j)	I feel that other students are friendly at this school.	27%	49%	16%	1%	7%	92
	I believe racial tension is not	39	35	4	4	12	
k)	a major problem at my school.	41%	37%	4%	4%	13%	94
	I believe cultural tension is	45	31	3	3	12	
(I)	not a major problem at my school.	48%	33%	3%	3%	13%	94
	I believe Lamar CISD holds	40	40	7	1	6	
m)	students to a high standard of behavior.	43%	43%	7%	1%	6%	94

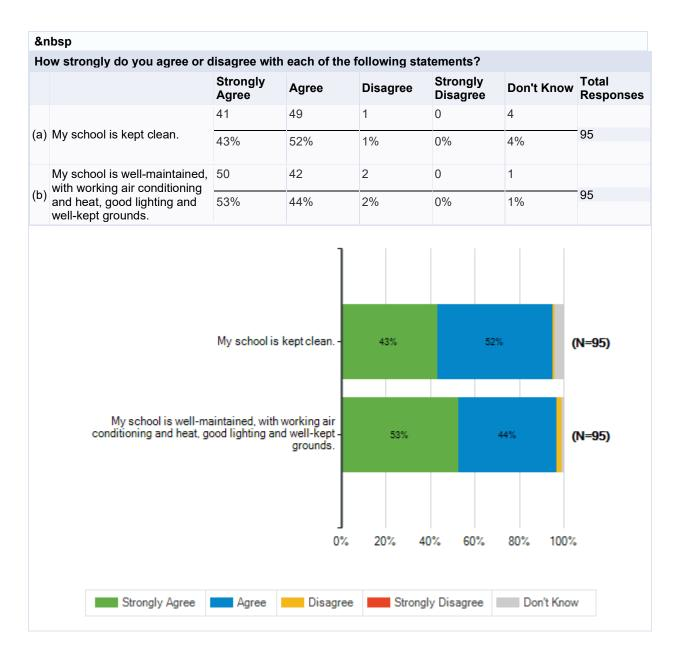


	llying						
		Strongly Agree	Agree	Disagree	Strongly Disagree	Don't Know	Total Responses
	If I tell a teacher or other adult that someone is bullying me,	46	35	7	0	7	
(a)	that person will do something to help.	48%	37%	7%	0%	7%	95
	Studente here make it eleer	24	39	24	4	4	
b)	Students here make it clear that bullying is not tolerated.	25%	41%	25%	4%	4%	95
	T h	58	35	1	0	1	
(c)	Teachers here make it clear that bullying is not tolerated.	61%	37%	1%	0%	1%	95
	If I tell a teacher or ot bullying me, that person v			48%	37%	5 <mark>7%</mark> 7% (N=95)
				48%	37%	5 7% 7% (N=95)
	bullying me, that person v	will do sometl	ning to help. ⁻				
		will do sometl	ning to help. ⁻	48% 25%	37% 41%		N=95) N=95)
	bullying me, that person v	will do sometl t clear that bu	ning to help. Ilying is not tolerated.		41%	25% (
	bullying me, that person v Students here make it	will do sometl t clear that bu	ning to help. Ilying is not tolerated.	25%	41%	25% (N=95)
	bullying me, that person v Students here make it	will do sometl t clear that bu	ning to help. Ilying is not tolerated.	25%	41%	25% (N=95)
	bullying me, that person v Students here make it	will do sometl t clear that bu	ning to help. Ilying is not tolerated.	25%	41%	25% (N=95) N=95)
	bullying me, that person v Students here make it	will do sometl t clear that bu	hing to help. Ilying is not tolerated. Ilying is not tolerated.	25%	41%	25% (N=95) N=95)





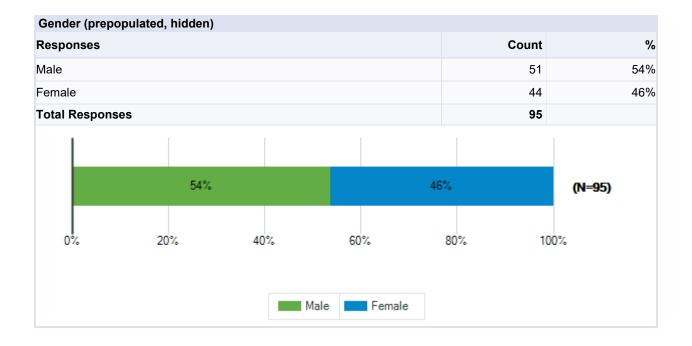




		Strongly Agree	Agree	Disagree	Strongly Disagree	Don't Know	Total Responses
	All students have equitable	40	44	3	1	7	
	access and opportunity to succeed.	42%	46%	3%	1%	7%	95
	The district distributes	35	30	0	1	28	
	resources equitably to all schools in the district.	37%	32%	0%	1%	30%	94
	The campus equitably represents students and	42	30	3	1	19	
C)	families of diverse backgrounds.	44%	32%	3%	1%	20%	95
		30	25	2	1	36	
d)	Curriculum materials are culturally diverse.	32%	27%	2%	1%	38%	94
			pportunity to succeed.	42%	46%	7% (N=95)
	The district distribute	s resources eo	succeed.	42% 37%	46% 32%	Ì	N=95) N=94)
		schools i	succeed. quitably to all n the district.			Ì	
	The district distribute The campus equitably repres	schools in ents students	succeed. quitably to all n the district.			30% (
		schools in eents students of diverse b	succeed. quitably to all n the district. and families ackgrounds.	37%	32%	30% (20% (N=94)
	The campus equitably repres	schools in eents students of diverse b	succeed. quitably to all n the district. and families ackgrounds.	37% 44%	32% 32%	30% (20% (N=94) N=95)

	Iture and Climate						
Th	inking about your school, ho	w strongly	do you agree	e or disagree	with each of	the following s	statements
		Strongly Agree	Agree	Disagree	Strongly Disagree	Don't Know	Total Response
	School leaders and staff at	56	30	1	1	7	
(a)	my school are welcoming to families of all cultures.	59%	32%	1%	1%	7%	95
	School leaders and staff at	54	33	2	0	6	
(b)	my school are welcoming to families of all economic backgrounds.	57%	35%	2%	0%	6%	95
	School leaders and staff at	55	31	1	1	7	
(c)	my school are welcoming to families of all races/ethnicities.	58%	33%	1%	1%	7%	95
	School leaders and staff at	57	29	2	0	7	
(d)	my school are welcoming to families of all religions.	60%	31%	2%	0%	7%	95
	School leaders and staff at	49	31	2	0	12	
(e)	my school are welcoming to families who speak languages other than English.	52%	33%	2%	0%	13%	94
	School leaders and staff at my	school are w families of	elcoming to _ all cultures.	59%		32% 7%	(N=95)
	School leaders and staff at my families of al	school are w l economic ba	elcoming to ckgrounds.	57%		35% 6% ((N=95)
	School leaders and staff at my famili	school are w es of all races	elcoming to /ethnicities.	58%		33% 7% ((N=95)
	School leaders and staff at my	school are w families of a	elcoming to all religions.	60%		31% 7% ((N=95)
	School leaders and staff at my families who speak lang	school are w uages other th	elcoming to an English.	52%	33	13%	(N=94)
			 ٥%	20% 4	0% 60%	80% 100%	
	Strongly Agree	Agree	Disagre	e Strong	gly Disagree	Don't Know	v

lesp	onses				Count	%	
					95	100%	
					0	0%	
					0	0%	
				0			
					0	0%	
0				0	0%		
1				0	0%		
2	_			0	0%		
otai	Responses				95		
-						(N=95)	
5-						100%	
6 -	0%						
7 -	0%						
8 -	0%						
9 -	0%						
10 -	0%						
11 -	0%						
	0%						
12 -	· · ·						



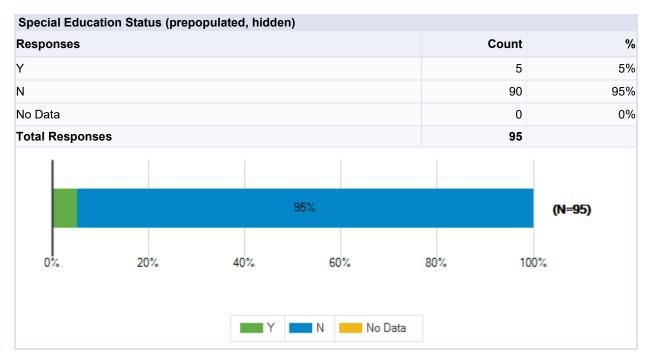
Free or Reduced Price Meal Status	(prepopulat	ed, hidden)			
Responses				Count	%
NOT ECON DIS				3	3%
ELIGIBLE FREE				1	1%
No Data				90	95%
ELIGIBLE REDUCE				1	1%
OTH ECON DISADV				0	0%
Total Responses		95			
NOT ECON DIS - 3% ELIGIBLE FREE - 1%				(N =	
No Data -					95%
ELIGIBLE REDUCE - 1%					
OTH ECON DISADV- 0%					
] 0%	20%	40%	60%	80%	100%

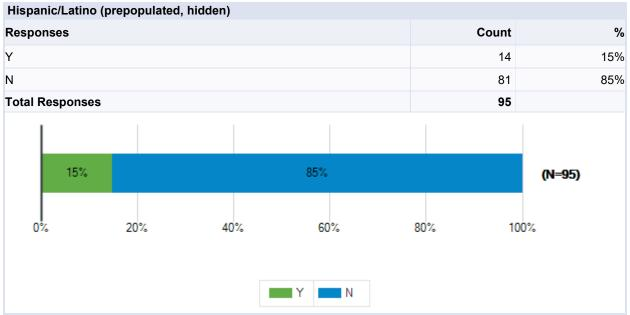
Language Spoken at Home(prepopulated, hidden)		
Responses	Count	%
AFRIKAANS	0	0%
AKAN	0	0%
ALBANIAN, TOSK	0	0%
AMHARIC	0	0%
ARABIC	4	4%
BALINESE	0	0%
BENGALI	0	0%
BOSNIAN	0	0%
BURMESE	0	0%
CAMBODIAN	0	0%
CANTONESE	0	0%
CEBUANO	0	0%
CHAOCHOW/TEOCHIU	0	0%
CHINESE	0	0%
CROATIAN	0	0%
CROW	0	0%
CZECH	0	0%
EFIK	0	0%
ENGLISH	80	84%
ESKIMO	0	0%
ESTONIAN	1	1%
ETHIOPIC	0	0%
EWE	0	0%
FARSI	0	0%
FINNISH	0	0%
FRENCH	0	0%
FUKIEN/HOKKIEN	0	0%
GERMAN	0	0%
GUJARATI	0	0%
HAINANESE	0	0%
HAITIAN-CREOLE	0	0%
НАККА	0	0%
HAUSA	0	0%
HEBREW	0	0%
HINDI	0	0%
HUNGARIAN	0	0%
IBO/IGBO	0	0%
ILONGGO	0	0%

©2023 K12 Insight, LLC.

INDONESIAN	0	0%
ITALIAN	0	0%
JAPANESE	0	0%
KACHE	0	0%
KONKANI	0	0%
KOREAN	0	0%
KRIO	0	0%
KURDISH	0	0%
LAOTIAN	0	0%
LINGALA	0	0%
LITHUANIAN	0	0%
LUGANDA	0	0%
MALAY	0	0%
MALAYALAM	0	0%
MANDARIN	7	7%
MANDE	0	0%
MARATHI	0	0%
NATIVE AMERICAN LANGUAGES	0	0%
NEPALI	0	0%
NORWEGIAN	0	0%
No Data	0	0%
ORIYA	0	0%
OTHER LANGUAGES	0	0%
PANJABI	0	0%
PASHTO	0	0%
PILIPINO	0	0%
POLISH	0	0%
PORTUGUESE	0	0%
RUSSIAN	0	0%
SAMOAN	0	0%
SERBIAN	0	0%
SHANGHAI	0	0%
SHONA	0	0%
SIKKIMESE	0	0%
SINDHI	0	0%
SINHALESE	0	0%
SOMALI	0	0%
SOTHO	0	0%
SPANISH	1	1%
SWAHILI	0	0%
SWEDISH	0	0%

TAIWANESE/FORMOSAN/MIN NAN	0	0%
TAMIL	0	0%
TELUGU	0	0%
THAI	0	0%
TIBETAN	0	0%
TIGRINYA	0	0%
TIWA	0	0%
TURKISH	1	1%
UKRAINIAN	0	0%
URDU	0	0%
VIETNAMESE	1	1%
YORUBA	0	0%
Total Responses	95	





Race/Ethnicity (prepopulated, hidden)				
Responses		Count		%
White		71		75%
Asian		14		15%
American Indian or Alaskan Native		1		1%
Black or African American		8		8%
Native Hawaiian or Other Pacific Islander		1		1%
Total Responses		95		
White - Asian - 15% American Indian or Alaskan Native - 1% Black or African American - 8% Native Hawaiian or Other Pacific Islander - 1%		75%	(N=95)	
0% 20%	40%	60%	80%	100%

